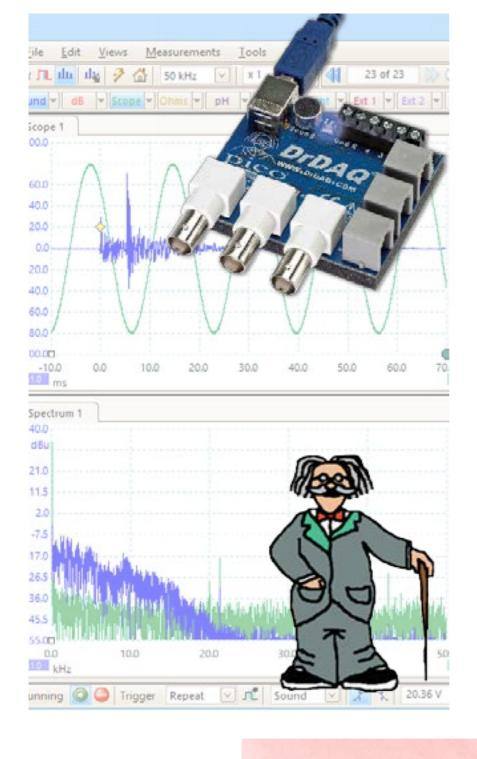


京都市下京区烏丸通四条下ル水銀屋町637番地 第5長谷ビル2階 E-mail:info@symphotony.com TEL:070-6582-2430 URL:https://www.symphotony.com/ FAX:075-320-1604



# USB DrDAQ®

**VERSATILE DATA ACQUISITION** 



Data logger Oscilloscope Spectrum analyzer Signal generator

Write your own software
Use the built-in sensors for light, sound,
and temperature
Measure pH using standard electrodes
Add external sensors and digital devices

Add external sensors and digital devices Control up to 20 DrDAQs from one PC

USB connected and powered Free SDK includes example programs Free technical support Free software updates

#### **SENSORS**

You can start using your USB DrDAQ Data Logger straight out of the box; it features built-in sensors for light, sound and temperature, and an RGB LED that you can program to show any one of 16.7 million colours.

External sensor sockets also allow you extend the functionality of your DrDAQ. With external sensors your DrDAQ can measure humidity, oxygen levels, external temperatures and much more. Pico Technology provide you with everything you need to know to connect, use, and even design your own sensors.

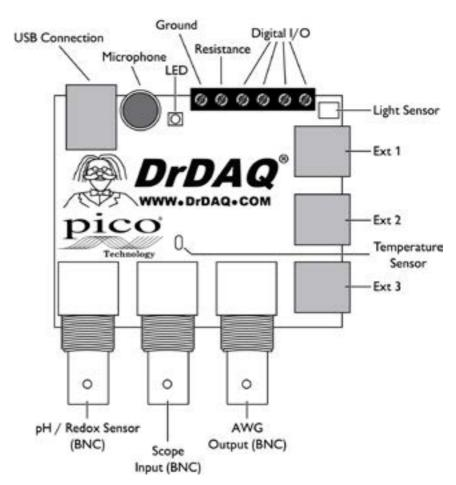
## MORE THAN JUST A DATA LOGGER

Thanks to the power of your DrDAQ you can also use it as an oscilloscope and spectrum analyzer. Just run the supplied PicoScope software and your DrDAQ becomes a single-channel scope with a 100 kHz bandwidth, 8-bit resolution and the ability to measure voltages of up to ±10 volts.

## **DIGITAL INPUT/OUTPUTS**

The USB DrDAQ includes 4 digital input/outputs. As inputs these give you even more monitoring options, and when used as outputs they enable you to use your DrDAQ to control external devices. Two of the digital I/Os include a pulse-counting function when used as inputs, and a pulse-width modulation (PWM) output capability.

But that's not all. Your DrDAQ also includes a signal generator which can be used as both a standard function generator and an arbitrary waveform generator (AWG). The AWG function enables you to create your own waveforms.



## Hobbyist, student or professional: DrDAQ is all you need

The USB DrDAQ Data Logger has something for everyone: whether you're a teacher looking for a fun way to perform data logging experiments in the classroom, a student wanting an inexpensive introduction to data logging and oscilloscopes, a programmer who wants to use C++ to monitor and control the inputs and outputs of real-world devices, a hobbyist who wants to monitor and control their environment, or a professional wanting to measure pH under laboratory conditions — DrDAQ has everything you need.







.....hobbyist

....student

....professional

### DATA LOGGING AND OSCILLOSCOPE SOFTWARE

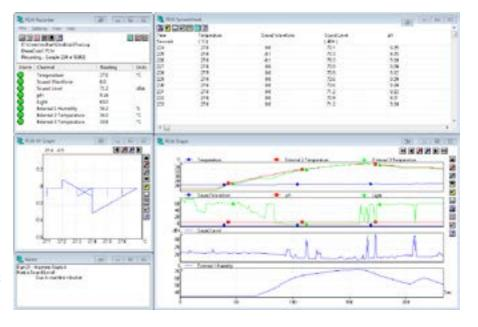
A PC-based data logger is only as good as its software — that's why the USB DrDAQ comes with a complete software package that enables you to use your DrDAQ not only as a data logger but also as an oscilloscope and arbitrary waveform generator. Pico Technology's PC-based programs are easy and intuitive to use and offer superior viewing quality, making them ideal for education and training. Data can easily be saved, printed, emailed, and exported to spreadsheets and databases.

Both PicoLog and PicoScope benefit from free upgrades, technical support, and international language versions, and are compatible with Microsoft Windows XP (SP3), Windows Vista, Windows 7, and Windows 8 (not Windows RT) 32- and 64- bit versions.

#### **PICOLOG**

PicoLog data acquisition software is a powerful yet flexible program for collecting, analyzing and displaying data in real time.

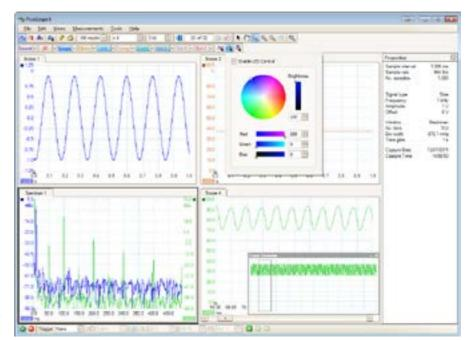
- Show multiple views of data as graphs, spreadsheets, or text
- Scale parameters to convert raw data into standard engineering units
- Use mathematical equations to calculate additional parameters
- Set programmable alarm limits for each channel
- Save multiple setups for different tests and experiments
- Support up to 20 USB DrDAQs on the same PC
- Transfer measurements via a LAN or the internet using IP networking



### **PICOSCOPE**

PicoScope is your complete test and measurement lab in a single application. Using the PicoScope software you can use your DrDAQ Data Logger as an oscilloscope or spectrum analyzer, and control the integrated signal generator, RGB LED, and digital outputs.

- Oscilloscope, spectrum, and persistence modes
- Advanced zoom controls
- Auto-arranged axes
- Automated measurements
- Automatic setup
- Digital persistence mode
- · Mask limit testing
- Math functions
- Reference waveforms
- Export data formats: CSV, TXT, BMP, GIF, PNG, and MATLAB



### **SOFTWARE DRIVERS**

For users who wish to write their own software or use our products with third-party software we provide, free of charge, a range of software drivers and examples. Drivers are included for Windows XP (SP3), Windows Vista, Windows 7 and Windows 8 (32 and 64 bit). Programming examples are supplied for C, C++, LabVIEW, and Excel.

## **PRODUCT SPECIFICATIONS**

PWM output

Pulse counting

Period and Pulse:  $<65535~\mu s$ . Resolution: 1  $\mu s$ .

up to 65535 counts @ 1 MHz

	-			_	_	
w	4 =	0	ГΝ	_	Л	ı
▾		n		•	_	и

VERTICAL						
Nur	mber of channels	14				
	Bandwidth	100 kHz				
	Resolution	8 bits				
Inpu	ut characteristics	BNC connector, 1 $M\Omega$ , DC coupled				
	Input ranges	±1.25 V, ±2.5 V, ±5 V, ±10 V				
	DC accuracy	±3 %				
	Input sensitivity					
Input overvo	oltage protection	±30 V				
HORIZONTAL						
	m sampling rate*	1 MS/s				
Maximu	um sampling rate  JSB streaming)*	1 kS/s (Using PicoLo	1 kS/s (Using PicoLog and PicoScope software) 100 kS/s (Using the supplied API)			
•	Buffer memory*	16 kS	7			
	Buffer memory	1 MS				
(continuous l	JSB streaming)*	Unlimited using API			*	Shared between active chann
FUNCTION GENERA	TOR/ARBITRARY	WAVEFORM GENER	RATOR			
	Connector	1 x BNC				
Standa	rd output signals	Sine, square, triangle,	DC voltage, ramp			
	signal frequency	DC to 20 kHz				
	ut voltage range	±1.5 V amplitude plus	s ±1.5 V offset			
·	WG update rate	2 MS/s				
	AWG buffer size	4096 samples				
	AWG resolution	10 bit				
GENERAL						
	PC connectivity	USB 2.0 (USB 1.1 compatible)				
	Dimensions	$77 \times 70 \times 23$ mm (3 × 2.7 × 0.9 in approx.) including BNC connectors				
	Weight	60 g (2.1 oz approx.)				
Pow	er requirements	Powered from USB connection				
	Temperature	Operating: 0 °C to 70 °C (20 °C to 30 °C for stated accuracy). Storage: -20 °C to 80 °C.				
	Humidity	Operating: 5% to 80% RH, non-condensing. Storage: 0% to 95% RH, non-condensing.				
	Compliance	FCC (EMC), CE (EMC and LVD), RoHS compliant				
Lan	guages - PicoLog		nan (full support). Italian,		oftware only).	
	ages - PicoScope	English, Chinese (Simple	plified), Chinese (Traditio	nal), Czech, Danish,	, Dutch, Finnish	n, French, German, Greek, Spanish, Swedish, Turkish
	Kit contents		USB 2.0 cable, user man		, ,	
<b>BUILT-IN SENSORS/C</b>	OUTPUTS					
Туре	Range		Resolution		Accurac	у
Sound waveform	±100		±0.2		Not calib	rated
Sound level	55 dB to 100 dB		1 dB		5 dB	
Temperature	-10 to +70 °C (+	14 to +158 °F)	0.1 °C @ 25 °C (0.1	8 °F @ 77 °F)	2 °C @ 2	5 °C (3.6 °F @ 77 °F)
Light	0 to 100		0.1		Not calibrated	
RGB LED	16.7 million colou	rs	8 bit x 3		Not appli	icable
ANALOG INPUTS						
Туре	Channel	Range		Resolution		Accuracy
pН		0 to 14 pH		0.02 pH		Sensor-calibration dependent
Redox/ORP Oxidation/Reduction)	— BNC (shared)	±2 V @10 <sup>12</sup> Ω		1.2 mV		Sensor-calibration dependent
Resistance	screw terminal	0 to 1 $M\Omega$		$250~\Omega$ @ $10~k$		5%
External sensors 3 x FCC68 4/4 (Also supply			5V wer to external sensors sor type via ID resistor)	1 mV		1%
DIGITAL I/O, CONFIC	GURABLE	and identity sells	9,00 /14/15 / (0.00.001)			
Channels	4 (screw term	inals)				
Input characteristics			: 2 to 5.5 V), TTL compa	atible.		
Output characteristics	3.3 V, 2.2 k $\Omega$ output impedance					
DIA/M output	Period and Pulse: < 65535 us. Resolution: 1 us					

## **EXTERNAL SENSORS AND PROBES**

As well as the built-in sensors, USB DrDAQ has sockets for optional external sensors. When a sensor is plugged in the software detects it and will automatically scale the readings. For example, when a temperature sensor is plugged in the readings are displayed in °C, and for a humidity sensor the readings are displayed in % RH.

#### **DD100 TEMPERATURE SENSOR**

A high-accuracy general purpose temperature sensor with a 2 metre lead. Suitable for air, surface, or liquid measurements.



Range	-10 °C to +105 °C (14°F to +221°F)
Resolution (at 25°C)	0.1 °C (0.18 °F)
Accuracy (at 25°C)	0.3 °C (0.54 °F)

## DD011 pH ELECTRODE

A robust epoxy-bodied pH electrode ideal for educational use. The pH sensor consists of a standard electrode capable of measuring the full 0 to 14 pH range, and comes complete with a small bottle of storage solution to help prevent it from drying out.



Size	12 x 120 mm
Operating temperature	0 to 60 °C (32 °F to +140 °F)
Resolution	0.02 pH

## PP163 HUMIDITY SENSOR

A sensor which measures humidity using a 'non-condensing' technique. It has a short response time and plugs into the external sensor connections of USB DrDAQ.



Size	72 × 45 × 28 mm		
Operating range	20% to 90% Relative Humidity		
Overall accuracy	Reading ± 10%		
Operating temperature	0 - 60 °C (32°F to +140°F)		
Resolution	0.2% Relative Humidity		
Minimum response time	60 seconds with vigorous air movement		
Maximum response time	60 minutes in still air		

### **DD103 OXYGEN SENSOR**

A sensor which can be used to measure the percentage of oxygen in a gas.



Sensor type	Galvanic Cell (lead-oxygen with weak acid electrolyte)			
Input range	0 to 100% oxygen			
Accuracy (calibrated)	±3.0% over operating conditions range			
Response times	< 15 seconds for 90% response < 25 seconds for 97% response			
Humidity	0 to 95% Non-condensing			
Operating temperature	5 °C to 40 ° C (41 °F to +104 °F)			
Storage temperature	-15 °C to 50 ° C (5 °F to +122 °F)			

## MI007 SCOPE PROBE

A high quality, general purpose oscilloscope probe with a 60 MHz bandwidth. A slide switch allows attenuation of either x1 or x10 to be selected.



	x1	×10
Attenuation	1:1	10:1
Bandwidth	DC to 15 MHz	DC to 60 MHz
Rise time	23.3 ns	5.8 ns
Input resistance	1 ΜΩ	10 ΜΩ
Input capacitance	46 pF plus oscilloscope	Approx 15 pF
Cable length 1.2 m (approx 4ft)		prox 4ft)

### PP216 MAGNETIC INDUCTION KIT

Over 170 years ago British scientist Michael Faraday discovered electromagnetic induction - the "induction" or generation of electricity in a wire by means of the electromagnetic effect of a current in another wire. Now with this kit you too can perform your own electromagnetic induction experiments.



### **EXTERNAL SENSORS AND PROBES**

## PP066 REED SWITCH

The reed switch sensor can be used to detect the presence of a magnetic field such as from a bar magnet or an electromagnet. Alternatively, a simple external switch can be wired to the internal screw terminals. It has a fast response time of 2 ms so can be used as an alternative to a light gate for timing applications. Other uses include monitoring the amount of time a door is left open or a machine running.



This high amp probe is a 600 A current clamp with a shielded cable for superior noise rejection.

The TA019 is terminated in a BNC connector and so can be connected directly to DrDAQ.



### **AVAILABLE KITS AND CONTENTS**

The USB DrDAQ is available as a single unit or as part of a kit, as detailed below:

## PP706 USB DrDAQ

- USB DrDAQ
- Software CD
- USB Installation Guide
- Cable: USB2 1.8m blue

## PP716 USB DrDAQ pH LOGGING KIT

- USB DrDAQ
- pH Electrode
- DrDAQ 2m temperature sensor
- Software CD
- USB Installation Guide
- Cable: USB2 1.8m blue

## PP707 USB DrDAQ DATA LOGGING KIT

- USB DrDAQ
- pH Electrode
- 2 DrDAQ 2m temperature sensors
- DrDAQ Humidity Sensor
- Software CD
- USB Installation Guide
- 3m sensor extension cable
- Scope probe x1/x10 switchable
- Cable: USB2 1.8m blue

### **External Sensors and Probes**

While my DrDAQ unit comes with many built-in sensors, the optional sensors and probes detailed on these pages enable many other measurements to be taken, therefore allowing further experiments to take place! The kits mentioned above include some of the sensors and probes mentioned in this section, so why not take a look?



### DRDAO SCIENCE EXPERIMENTS

Our website has a number of suggested scientific experiments using the USB DrDAQ. The example below uses the addition of a pH probe to test the pH level of a range of common drinks.

#### **EXAMPLE EXPERIMENT**

Recently dentists have begun warning about the dangers of drinking acidic drinks. Teenagers, they suggest, who drink large amounts of fizzy 'pop' drinks suffer from tooth erosion whereby the enamel covering of the tooth is dissolved by the acid in the drink. Athletes are also at risk from drinking sports drinks.

The recommended 'safe' pH level for drinks is 5.5, and anything below this can promote tooth erosion. This experiment looks at the relative pH values of different drinks and can be used to determine whether a particular drink is 'safe' according to the above criteria. It can also be used as a good introduction to further studies into tooth decay and enamel stripping.

This experiment is suitable for ages 14+ and requires some knowledge of the pH measurement.

For further information on this experiment, please visit: picotech.com/library/experiment/ph-level-drinks-drdaq.

For the full list of experiments, please visit: picotech.com/library/experiments.



## ORDERING INFORMATION

Details	Order code	USD*	EUR*	GBP*
USB DrDAQ	PP706	129	109	95
USB DrDAQ pH logger kit	PP716	199	169	139
USB DrDAQ data logger kit	PP707	329	279	225
Temperature sensor	DD100	25	21	18
pH electrode	DD011	58	49	41
Humidity sensor	PP163	81	69	56
Oxygen sensor	PP214	159	139	119
Scope probe	MI007	25	21	18
Magnetic induction kit	PP216	58	49	41
Reed switch	PP066	33	28	22
60 A AC/DC current clamp	TA018	159	139	115
600 A AC/DC current clamp	TA019	159	139	115

**UK** headquarters: **Pico Technology** James House Colmworth Business Park St. Neots **Cambridgeshire PE19 8YP** 

**United Kingdom** 

+44 (0) 1480 396 395 +44 (0) 1480 396 296

sales@picotech.com

**US** headquarters: **Pico Technology** 320 N Glenwood Blvd **Tyler Texas 75702 United States** 

+1 800 591 2796 +1 620 272 0981  $\bowtie$ sales@picotech.com

\* Prices are correct at time of publication. VAT not included. Please contact Pico Technology for the latest prices before ordering.

Errors and omissions excepted. Windows is a registered trade mark of Microsoft Corporation in the United States and other countries. Pico Technology, PicoScope, and DrDAQ are internationally registered trade marks of Pico Technology Ltd. MM004.en-12. Copyright © 2011-2016 Pico Technology Ltd. All rights reserved.

## Kokyo 株式会社 光響

京都市下京区烏丸通四条下ル水銀屋町637番地 第5長谷ビル2階

TEL: 070-6582-2430 FAX: 075-320-1604

E-mail: info@symphotony.com

URL: https://www.symphotony.com/

